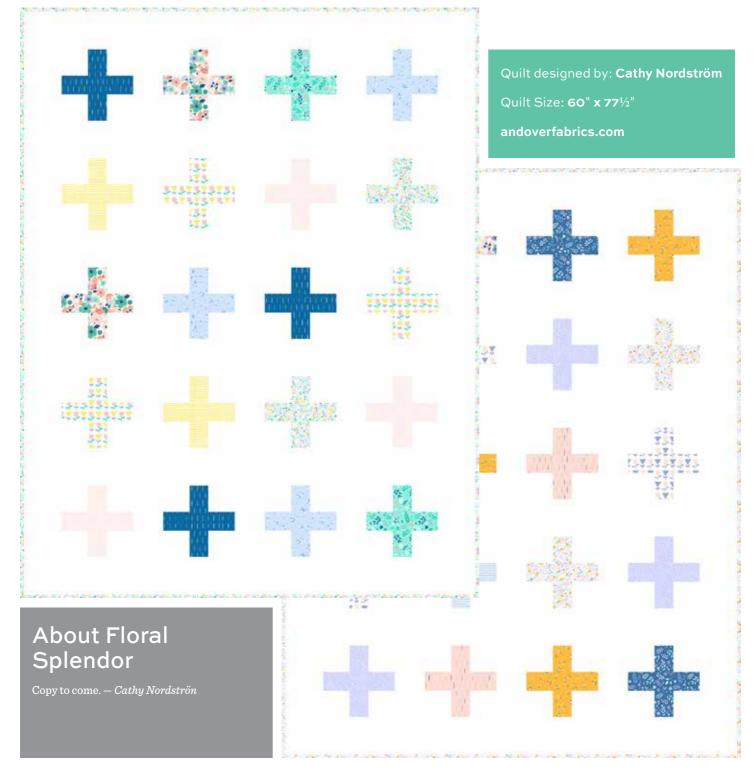
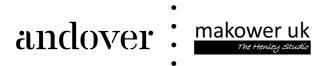
Floral Splendor

BY CATHY NORDSTRÖM







Free Pattern Download Available

1384 Broadway New York, NY 10018 Tel. (800) 223-5678 • andoverfabrics.com

Cross My Heart Quilt

Introducing Andover Fabrics new collection: FLORAL SPLENDOR by Cathy Nordström Quilt designed by Cathy Nordström 8

Quilt finishes 60'' x 77½'' 20 Blocks: 9½'' x 9½''

Twenty trouble-free blocks, easy enough for a first-time quiltmaker, are simply set in this throw-size quilt. The white sashes separating the blocks are perfect places to add some graceful quilting.

Cutting Directions

Note: Read assembly directions before cutting patches. All measurements are cut sizes and include $\frac{1}{4}$ " seam allowances. A fat $\frac{1}{8}$ is a 9" x 20"-22" cut of fabric. A fat $\frac{1}{4}$ is an 18" x 20"-22" cut. Sashes are cut the exact lengths required plus $\frac{1}{4}$ " seam allowances. WOF designates the width of fabric from selvedge to selvedge (approximately 42" wide).

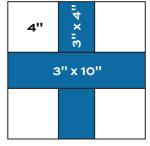
- Fabric ACut (8) strips 2½" x WOF for binding
Cut (2) rectangles 3" x 10" (for 2 blocks)
Cut (4) rectangles 3" x 4" (for 2 blocks)
- Fabric BCut (6) sashes 5½" x 60½", cut lengthwiseCut (10) sashes 5½" x 10", cut lengthwiseCut (15) sashes 5" x 10", cut lengthwiseCut (80) squares 4" x 4" for blocks
- **4 Fat** ¹/4**s** For 3 blocks, from each: Cut (3) rectangles 3" x 10" Cut (6) rectangles 3" x 4"
- **3 Fat ¹/ss** For 2 blocks, from each: Cut (2) rectangles 3" x 10" Cut (4) rectangles 3" x 4"
- **Backing** Cut (2) panels 42" x 66", pieced to fit quilt top with overlap on all sides

Fabric Requirements

	-	Yardage	Green Quilt	Blue Quilt
*Fabric A	blocks, binding	⅔ yard	8377-G	8377-B
Fabric B	sashes, blocks	3¾ yards	A-S-L White	A-S-L White
4 Fat ¹ / ₄ s	blocks	fat ¼ yard each		
			8378-Y	8378-B
			8379-W	8379-0
			8380-B	8380-E
			8382-E	8382-P
3 Fat ½s	block	fat ¼ yard each		
			8375-G	8375-B
			8376-G	8376-B
			*8381-Y	*8381-B
Backing	3¾ yards		*8381-Y	*8381-B

Making the Quilt

 Referring to the block diagram, join rectangles and squares in 3 rows, pressing seam allowances toward the colored patches. The top and bottom rows should each measure 4" x 10", raw edge to raw edge.



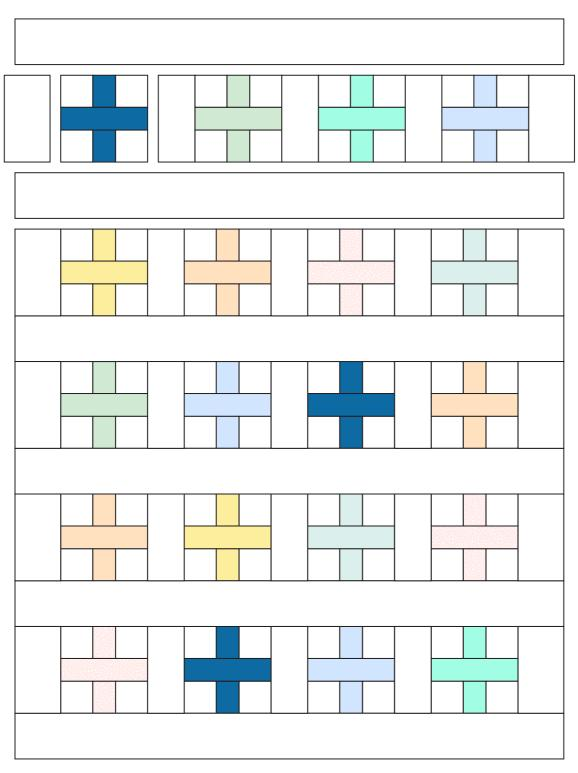
Block – Make 20

If they do not, adjust your sewing and pressing techniques. Join the rows to make a block. Make a total of 20 blocks.

- 2. Referring to the Quilt Diagram, sew 3 Fabric B 5"-wide sashes between 4 blocks. Be sure to rotate the blocks as shown. Sew a 5½"-wide sash to each end. Press seam allowances toward the sashes. Make 5 block rows.
- **3.** Join the 5 block rows with 6 long sashes. Press seam allowances toward the long sashes.

Finishing the Quilt

4. Layer the quilt with batting and backing and baste. Quilt in the ditch around block patches. Quilt the white patches and sashes as desired. Bind to finish the quilt.



Quilt Diagram

Floral Splendor BY CATHY NORDSTRÖM





8376-G*

8378-Y*

10202020

2020200



8375-G*



8377-B



n har to allocate and a statistic for a statistic straight C.C. Constant of the straight C.C. And S.C. C.

Eller Hanseggelle Honorisan en paschikken hinder de


NATE & CONTRACTOR OF A DESCRIPTION OF A DESCRIPANTE A DESCRIPTION OF A DESCRIPTION OF A DESCRIPANTE A DESCRI

CARL REAL POINT CONTRACTOR OF THE REAL POINT OF



8379-W*

8381-Y*



*Indicates fabrics used in featured quilt pattern. Fabrics shown are 30% of actual size.

Free Pattern Download Available

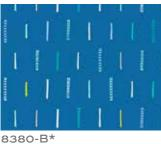
1384 Broadway New York, NY 10018 Tel. (800) 223-5678 • andoverfabrics.com




8376-B



8378-B





andover

